

Research

ASR Nederland N.V.

Primary Credit Analyst: Manuel Adam, Frankfurt (49) 69-33-999-199; manuel.adam@spglobal.com

Secondary Contact: Mark D Nicholson, London (44) 20-7176-7991; mark.nicholson@spglobal.com

Table Of Contents

Credit Highlights

Outlook

Key Assumptions

Business Risk Profile

Financial Risk Profile

Other Key Credit Considerations

Ratings Score Snapshot

Related Criteria

ASR Nederland N.V.

Credit Highlights

OverviewStrengthsRisksDiversified business lines in the Dutch financial service sector
with prominence in life and non-life insurance in The
Netherlands.Material holdings in riskier class of investments, small and midsize bolt-on
acquisitions, and a large amount of pension obligations exposes to potential
volatility on balance sheet.Stable earnings with healthy return on equity despite
challenging market conditions.Concentration in the Dutch market, which is highly competitive and unlikely to
see significant growth..Likely to remain well capitalized under S&P Global Ratings'
capital model at the 'AAA' level.Feast Stable earnings with healthy return.

None

Our ratings on ASR and its core insurance operating entities reflects the company's prominent position in The Netherlands' insurance market, and its diversified business product lines. For 2020 and 2021, GWP growth will slightly increase, mainly driven by an increase in non-life premiums, reflecting ASR's strong market position in the competitive Dutch market. In life insurance we expect a slight decrease due to the conscious decline in individual life and pension defined benefit business. We do not expect any further acquisitions of the size of Loyalis or Generali Nederland in the next two years.

ASR has demonstrated a resilient and strong operating performance compared with its peers in the Dutch market and we anticipate that the group will continue to perform strongly. Despite the unfavorable business environment for the Dutch life and non-life insurance market, ASR's earnings performance has remained resilient, with stable return on equity in recent years. ASR has maintained its earnings due to its large life back book, cost-cutting initiatives, and the breadth of its competitive position.

Capitalization remains excellent, protected by sound and sustainable earnings. S&P Global Ratings expects ASR Group to remain well capitalized through our three-year forecast period based on ongoing sustainable earnings generation capacity and a dividend pay-out ratio of 45%-55% of net operating results per year to shareholders (net of hybrid costs). Furthermore, we do not expect a material change to the overall risk profile of the investment portfolio. Specifically, we do not expect material increases in allocations to equities and real estate.

Outlook

The stable outlook reflects our expectation that ASR will maintain strong market position and its resilient capitalization levels over the next 12-24 months. We expect this will be supported by: stable earnings, with net income exceeding \in 500 million annually in 2018-2020; a net combined (loss and expense) ratio below 100% according to our calculation; and a rational dividend policy. This will help ASR preserve its healthy capacity to service its debt costs amid challenging underwriting conditions in the low-interest-rate environment.

Downside scenario

We are unlikely to lower the ratings over the next 12-24 months. However, we could do so if:

- ASR is not able to restore its capital position at least to the 'AA' level in our model.
- ASR's profitability does not meet our expectations, for example because the non-life net combined ratio rises higher than 102%, or net income falls below €400 million annually for a prolonged period.

Upside scenario

An upgrade is unlikely over the next 12-24 months. Nevertheless, we could raise the ratings if we are convinced that the potential for volatility in capital adequacy, currently at the 'AAA' level, had reduced. This could result from receding risks related to ASR's ongoing merger and acquisition activity, its large defined-benefit pension scheme, or the environment for life insurers in The Netherlands.

Key Assumptions

- The Netherland's experiencing GDP growth of around 1.7 % in 2019 and 1.3 % in 2020.
- Long-term interest rates to remain structurally low at -0.2% in 2019 and -0.4% in 2020.
- Dutch unemployment levels gradually reducing over the next 12-24 months to 3.4% in 2019 and 2020.

Table 1

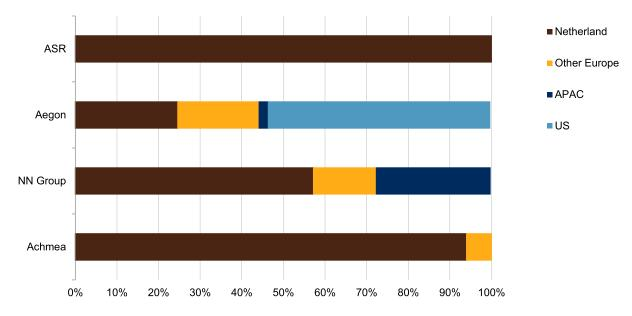
ASR Nederland N.VKey Metrics							
	2020F	2019F	2018	2017	2016		
Gross premium written (Mil. €)	>4.400	>4.400	4,459	3,920	4,328		
Net income (Mil. €)	>500	>500	657	908	658		
Return on shareholders' equity (%)	>12	>12	14.7	22.1	18.0		
P/C: Net combined ratio (%)	<100	<100	99.2	98.1	100.2		
S&P Global Ratings capital adequacy	Excellent	Excellent	Excellent	Excellent	Very Strong		
Financial Leverage(%)	28-29	~30	26.7	25.3	25.2		
Fixed-Charge Coverage (x)	>5	>5	8.8	12.4	10.3		

F--S&P Global Ratings forecast.

Business Risk Profile

ASR is one of the major players in the highly concentrated life and non-life Dutch insurance market, with meaningful diversification by line of business affording the group strategic flexibility. ASR business remains concentrated in The Netherlands and we do not anticipate any major change to this strategy.

Chart 1



Geographical Concentration

Source: S&P Global Ratings.

Copyright © 2019 by Standard & Poor's Financial Services LLC. All rights reserved.

ASR acquired Generali Nederland and Loyalis in 2017 and 2018, respectively. These acquisitions enabled ASR to improve its market positions in P/C and disability business. We do not expect any further acquisitions of the size of Loyalis or Generali Nederland in the next two years.

ASR has been successful in shifting its new business generation in life insurance toward less-interest-rate-sensitive products with lower capital requirements. Since 2016, new business for life insurance drastically decreased for defined benefit solutions and ASR is focusing on defined contributions plans, which will gradually reduce interest sensitivity in the life back-book. However, we see limited organic growth opportunities in the Dutch insurance market and do not expect the operating environment to improve materially for any sector (non-life, health, or life) in 2019-2020. In the non-life segment, we anticipate that premium levels will marginally increase due to an efficient distribution network and a strong market position in non-life, in particular in the disability business.

Overall, ASR has demonstrated a stable performance with strong profitability, showing a return on equity (RoE) of

18.2% on average for the last five years in a challenging market environment. We believe ASR's net earnings will be in excess of €500 million a year in 2019-2021. As a result, we expect ASR to further focus on sustainable and profitable business growth over 2019-2021 and generate RoE above 12%.

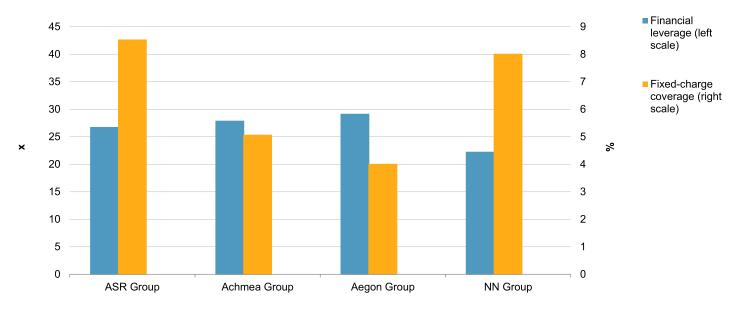
Financial Risk Profile

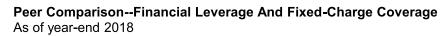
ASR holds capital redundancy at the 'AAA' level, according to our risk-based capital model. ASR was able to sustainably build-up organic capital in the past to finance its organic and inorganic growth strategy. Furthermore, ASR has a strong track record of accessing capital markets to issue restricted tier 1 and tier 2 hybrids. That said, reliance on softer forms of capital (a high proportion of hybrid capital and value of in-force business) and inorganic growth from small and midsize acquisitions somewhat constrains our assessment of its capital and earnings. Material investments in riskier assets such as equities and real estate and existing large defined benefit pension scheme obligations weaken its financial risk profile. Also, if we see material change in its risk profile resulting from the accumulation of small bolt-on acquisitions, we may revise our assessment of capital adequacy and overall capital and earnings.

The overall risk profile of the investment portfolio will not change materially. In particular, we do not expect material increases in allocations to equities and real estate.

We anticipate that financial leverage will increase to about 30% for year-end 2019 mainly driven by the tier 2 issue in May to finance the Loyalis acquisition. We expect leverage to gradually decrease in 2020 and 2021 by about 1%-2% per year driven by capital growth. The fixed-charge coverage will remain comfortably above 5x.

Chart 2





Source: S&P Global Ratings.

Copyright © 2019 by Standard & Poor's Financial Services LLC. All rights reserved.

Other Key Credit Considerations

Governance

ASR's management and governance assessment is supported by its progress in executing its strategic plans, which are generally consistent with its capabilities. The group is cognizant of market place conditions. It also has a highly experienced management team that complements its operational needs. At this stage, we do not anticipate a material change in risk appetite or financial strategy. In our opinion, ASR has demonstrated a clear path, focusing on its key areas, and has successfully implemented strategic initiatives particularly in terms of maintaining its strong market position in the Dutch insurance market.

Liquidity

We regard ASR's liquidity as exceptional. Although the company has material real estate and equity exposures, the group maintains significant liquidity in the form of its large cash holdings and a highly rated bond portfolio, which provide a buffer against liquidity stresses.

Factors specific to the holding company

We rate ASR Nederland N.V two notches below the core companies of ASR Group. This reflects our view of the structural subordination as the holding company does not generate any operative insurance cash flows.

Accounting considerations

ASR does not publicly report embedded value. However, we do give credit for the present value of future profits on a market consistent embedded value basis in our assessment of TAC. ASR makes extensive use of shadow accounting in its International Financial Reporting Standards reporting. As such, ASR is able to minimize volatility to the Profit & Loss account resulting from movements in interest rates where its assets and liabilities are sufficiently well matched. The capital model is adjusted for this accounting treatment.

Ratings Score Snapshot

Business Risk Profile	Strong	
Competitive position	Strong	
IICRA	Intermediate Risk	
Financial Risk Profile	Strong	
Capital and earnings	Very Strong	
Risk exposure	Moderately high	
Funding structure	Neutral	
Anchor*	А	
Modifiers		
Governance	Neutral	
Liquidity	Exceptional	
Comparable ratings analysis	0	
Financial Strength Rating	А	

*This is influenced by our view of ASR's capital levels and underwriting margins compared with most of its A- rated peers.

Related Criteria

- Criteria | Insurance | General: Insurers Rating Methodology, July 1, 2019
- General Criteria: Group Rating Methodology, July 1, 2019
- General Criteria: Hybrid Capital: Methodology And Assumptions, July 1, 2019
- General Criteria: Principles For Rating Debt Issues Based On Imputed Promises, Dec. 19, 2014
- Criteria | Insurance | General: Refined Methodology And Assumptions For Analyzing Insurer Capital Adequacy
 Using The Risk-Based Insurance Capital Model, June 7, 2010
- General Criteria: Use Of CreditWatch And Outlooks, Sept. 14, 2009

Ratings Detail (As Of October 29, 2019)*				
ASR Nederland N.V.				
Issuer Credit Rating				
Local Currency	BBB+/Stable/			
Junior Subordinated	BB+			
Junior Subordinated	BBB-			

S&P GLOBAL RATINGS360 © S&P Global Ratings. All rights reserved. No reprint or dissemination without S&P Global Ratings' permission. See Terms of Use/Disclaimer on the last page.

Ratings Detail (As Of October 29, 2019)*(cont.)	
Related Entities	
ASR Levensverzekering N.V.	
Financial Strength Rating	
Local Currency	A/Stable/
Issuer Credit Rating	
Local Currency	A/Stable/
ASR Schadeverzekering N.V.	
Financial Strength Rating	
Local Currency	A/Stable/
Issuer Credit Rating	
Local Currency	A/Stable/
Domicile	Netherlands

*Unless otherwise noted, all ratings in this report are global scale ratings. S&P Global Ratings' credit ratings on the global scale are comparable across countries. S&P Global Ratings' credit ratings on a national scale are relative to obligors or obligations within that specific country. Issue and debt ratings could include debt guaranteed by another entity, and rated debt that an entity guarantees.

Copyright © 2019 by Standard & Poor's Financial Services LLC. All rights reserved.

No content (including ratings, credit-related analyses and data, valuations, model, software or other application or output therefrom) or any part thereof (Content) may be modified, reverse engineered, reproduced or distributed in any form by any means, or stored in a database or retrieval system, without the prior written permission of Standard & Poor's Financial Services LLC or its affiliates (collectively, S&P). The Content shall not be used for any unlawful or unauthorized purposes. S&P and any third-party providers, as well as their directors, officers, shareholders, employees or agents (collectively S&P Parties) do not guarantee the accuracy, completeness, timeliness or availability of the Content. S&P Parties are not responsible for any errors or omissions (negligent or otherwise), regardless of the cause, for the results obtained from the use of the Content, or for the security or maintenance of any data input by the user. The Content is provided on an "as is" basis. S&P PARTIES DISCLAIM ANY AND ALL EXPRESS OR IMPLIED WARRANTIES, INCLUDING, BUT NOT LIMITED TO, ANY WARRANTIES OF MERCHANTABILITY OR FITNESS FOR A PARTICULAR PURPOSE OR USE, FREEDOM FROM BUGS, SOFTWARE ERRORS OR DEFECTS, THAT THE CONTENT'S FUNCTIONING WILL BE UNINTERRUPTED OR THAT THE CONTENT WILL OPERATE WITH ANY SOFTWARE CONFIGURATION. In no event shall S&P Parties be liable to any party for any direct, incidental, exemplary, compensatory, punitive, special or consequential damages, costs, expenses, legal fees, or losses (including, without limitation, lost income or lost profits and opportunity costs or losses caused by negligence) in connection with any use of the Content even if advised of the possibility of such damages.

Credit-related and other analyses, including ratings, and statements in the Content are statements of opinion as of the date they are expressed and not statements of fact. S&P's opinions, analyses and rating acknowledgment decisions (described below) are not recommendations to purchase, hold, or sell any securities or to make any investment decisions, and do not address the suitability of any security. S&P assumes no obligation to update the Content following publication in any form or format. The Content should not be relied on and is not a substitute for the skill, judgment and experience of the user, its management, employees, advisors and/or clients when making investment and other business decisions. S&P does not act as a fiduciary or an investment advisor except where registered as such. While S&P has obtained information from sources it believes to be reliable, S&P does not perform an audit and undertakes no duty of due diligence or independent verification of any information it receives. Ratingrelated publications may be published for a variety of reasons that are not necessarily dependent on action by rating committees, including, but not limited to, the publication of a periodic update on a credit rating and related analyses.

To the extent that regulatory authorities allow a rating agency to acknowledge in one jurisdiction a rating issued in another jurisdiction for certain regulatory purposes, S&P reserves the right to assign, withdraw or suspend such acknowledgment at any time and in its sole discretion. S&P Parties disclaim any duty whatsoever arising out of the assignment, withdrawal or suspension of an acknowledgment as well as any liability for any damage alleged to have been suffered on account thereof.

S&P keeps certain activities of its business units separate from each other in order to preserve the independence and objectivity of their respective activities. As a result, certain business units of S&P may have information that is not available to other S&P business units. S&P has established policies and procedures to maintain the confidentiality of certain non-public information received in connection with each analytical process.

S&P may receive compensation for its ratings and certain analyses, normally from issuers or underwriters of securities or from obligors. S&P reserves the right to disseminate its opinions and analyses. S&P's public ratings and analyses are made available on its Web sites, www.standardandpoors.com (free of charge), and www.ratingsdirect.com and www.globalcreditportal.com (subscription), and may be distributed through other means, including via S&P publications and third-party redistributors. Additional information about our ratings fees is available at www.standardandpoors.com/usratingsfees.